



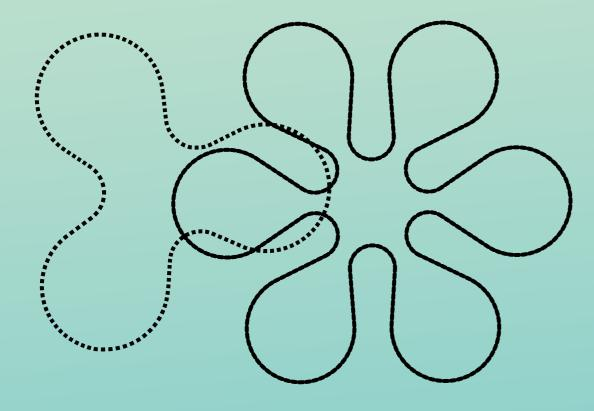
Three years of Sustainability Report OUniTo



A.Y. 20213/2014 - 2014/2015 - 2015/2016

University of Torino





UNIVERSITY THREE YEARS OF SUSTAINABILITY
OF TORINO REPORT - 2017

Statement of the Rector

Prof. **Gianmaria Ajani** *RECTOR OF UNIVERSITY OF TORINO*

UniTo and the territory: a shared development

The development scenario of the city of Torino and its metropolitan area are strictly linked to the presence of University of Torino (UniTo). UniTo, with more than 100.000 people and the presence of more than 120 buildings, has influenced Torino to move over the traditional industrial fabric towards an innovative and cultural entrepreneurial context. A "University City" is where the students' population is multicultural and where innovation and knowledge transfer are embedded in the cooperation between companies and research.

To fulfill our ambition, we need to be supported by politicians and stakeholders. A profound engagement of local development actors is fundamental to achieve international global standards in terms of quality of the services and dimension of the spaces. Even historical Italian universities were located in cities and not in isolated campuses. Nowadays, Universities need to be aware of their impacts over their territories and to be part of the metropolitan development plan and strategies. It is true that the main goal of research and teaching is to promote and foster the wellbeing and the development of the entire humanity. It is true that the globalization has enriched the interchange of students, researchers and professors. Even though, it is also true that economic, social innovation and creativity are essential to guarantee the development of effective civil, social and political rights. These are local processes requiring institutions, such as universities, able to manage people and resources, and to create synergies between local actors. Alongside, teaching and research activities, UniTo has publicly recognized its "third mission" of technology transfer and dissemination and communication of the research outcomes for the societal outreach. In addition, UniTo has recognized its social responsibility using the annual Sustainability report that collects and accounts the progress and performances in terms of economic, social and environmental sustainability. A new era for UniTo and its territory has come. It is a precise willingness of UniTo to cooperate and collaborate with our partners bonding their destiny and development strategies.

2

Three year of Sustainability Report @UniTo

Prof. Sergio Scamuzzi

VICE-RECTOR FOR PUBLIC RELATIONS - UNIVERSITY OF TORINO

UniTo Sustainability Report's experience started accounting the economic, social and environmental responsibilities of UniTo in 2013/2014. The Report usually contains a description of these multifaceted impacts and accounts the sustainability performance of the Athenaeum. We are now arrived to our third years of reporting and several conclusions must be taken.

The new era of Civic University sees government, companies, universities and local communities acting together for the economic and social innovation of the territory.

Our Report narrates how the human, intellectual, natural and relational capital are embedded in UniTo, a generalist University, founded in 1404, one of the most ancient and prestigious Italian Higher Education Institutions. It disentangles the complicated managerial governance that orients the knowledge production and the achievement of social responsibilities following a precise strategic plan.

Our Report benefits of to the precious contribution given by GRI G4¹ Framework and this represents a way to enhance the international visibility of our University, comparability and transparency.

This edition of the Report and its contents have been supervised by:

- Sergio Scamuzzi, the Vice-Rector for public relations;
- Laura Corazza, the editor in chief of the Report.

About this Report

With the purpose of enhancing the international visibility of our University, we are now approaching a cumulative document that narrates three years of sustainability reporting in UniTo for our international public.

The Report has been edited using the GRI (Global Reporting Initiative) guidelines version G4, Core "in accordance". In line with the intent of the G4 Guidelines, we have endeavoured to keep the report commentary focused on the issues that are most important to our stakeholders and we disclose at least one indicator for each aspect considered relevant. The reporting period under investigation includes the last three academic years (2015/2016-2014/2015-2013/2014). The data, herein published, are consistent with the Italian version where its reporting cycle coincides with the academic year and solar year (especially for economic and financial data updated at 31.12.2015).

The methodology of measurement applied to each specific indicator will be published properly in the same paragraph, omissions and indication will be published in note, as well.

The materiality matrix has been elaborated in the Italian version following the process established by GRI and composed by four steps: identification, prioritization, validation and review. The outcomes of the process of stakeholder engagement of UniTo has been used as source of information for the elaboration of the matrix.

Adequate comments and contextualization have been published with the aim of let the information more clear and understandable to our stakeholders. All the data reported have been collected with the precious contributions of the several Direction and Departments of UniTo.

For further information, please contact: sostenibilita@unito.it

¹https://www.globalreporting.org/resourcelibrary/GRIG4-Part2-Implementation-Manual.pdf

indice

	Unito at a glance - pag. 6
	Introduction and geographical distribution
į	Mission, strategic project and strategic purposes
1	Unito governance and organisation before 2017
(Organisational structure of University of Torino
1	Unito core activities Training Research Third mission
1	Unito for sustainable development
	Economic sustainability - pag.18 Economic value generated and attracted
]	
	Economic value generated and attracted. Economic value distributed to relevant stakeholders. Indirect economic distribution. Proportion of spending on local suppliers. GDP generated by UniTo in proportion to public funds received Social sustainability - pag.22 Human resources and gender distribution
	Economic value generated and attracted. Economic value distributed to relevant stakeholders. Indirect economic distribution. Proportion of spending on local suppliers. GDP generated by UniTo in proportion to public funds received Social sustainability - pag.22


VERSITY	THREE YEARS OF SUSTAINABILITY
TORINO	REPORT - 2017

5.

	2
Unito fosters the employability of its students.	
Environmental sustainability - pag.29	
T.	
Unito Green Office	

Unito and international ranking - pag. 32

UniTo at a glance



69.442 students

75.000 Unito's people working and studying

3.681 professors and staff members

> 12.000 dissertions discussed

5.000 agreements with companies

600 agreements with international universities

23.000 internships

50% of the health benefits provided to local citizens

5 museums, 1 botanic garden, + 50.000 visitors

786 million euros direct+inderect GDP

IVERSITY THREE YEARS OF SUSTAINABILITY
TORINO REPORT - 2017

Introduction and geographical distribution

Founded in 1404, the University of Torino (UniTo) is one of the most ancient and prestigious Italian Universities. The University of Torino is a public institution aiming at "higher education, and scientific and technological research" (art. 1, University of Torino Statute). Located in Piedmont, in the heart of the Alps, UniTo can be considered as "city-within-a-city", with its 120 buildings in different areas in Torino and in key urban places of the entire Region. In UniTo, there are more than 70 university libraries comprising about two million books: 100.000 are antique volumes. Furthermore, UniTo includes the Botanic Garden and several University Museums. Promoting culture and producing research, innovation, training and employment for the surrounding environment, UniTo operates also at an international level through partnership arrangements with India, China, developing countries in Asia, Latin America, Eastern Europe, the Mediterranean Area and with a number of international organizations operating in the region.

The University has a clear governance structure in accordance with the principle of autonomy established by Italian law in 1989. It defines its own Statute and regulations on educational, scientific, organisational, administrative, financial and accounting activities.

Many of the leading figures in 20th century Italian political, social and cultural life, such as Antonio Gramsci and Piero Gobetti, Palmiro Togliatti and Massimo Bontempelli, Norberto Bobbio and Cesare Pavese, graduated from Torino University, as well as three Nobel Prizes for Medicine Winners, Salvatore Luria, Rita Levi Montalcini, Renato Dulbecco, and two Italian Republic Presidents, Luigi Einaudi and Giuseppe Saragat.

The headquarter of UniTo is located in Torino, via Verdi 8.

Mission

To create, enhance and disseminate knowledge to unlock new social, cultural and economic opportunities for the surrounding environment.

Strategic project

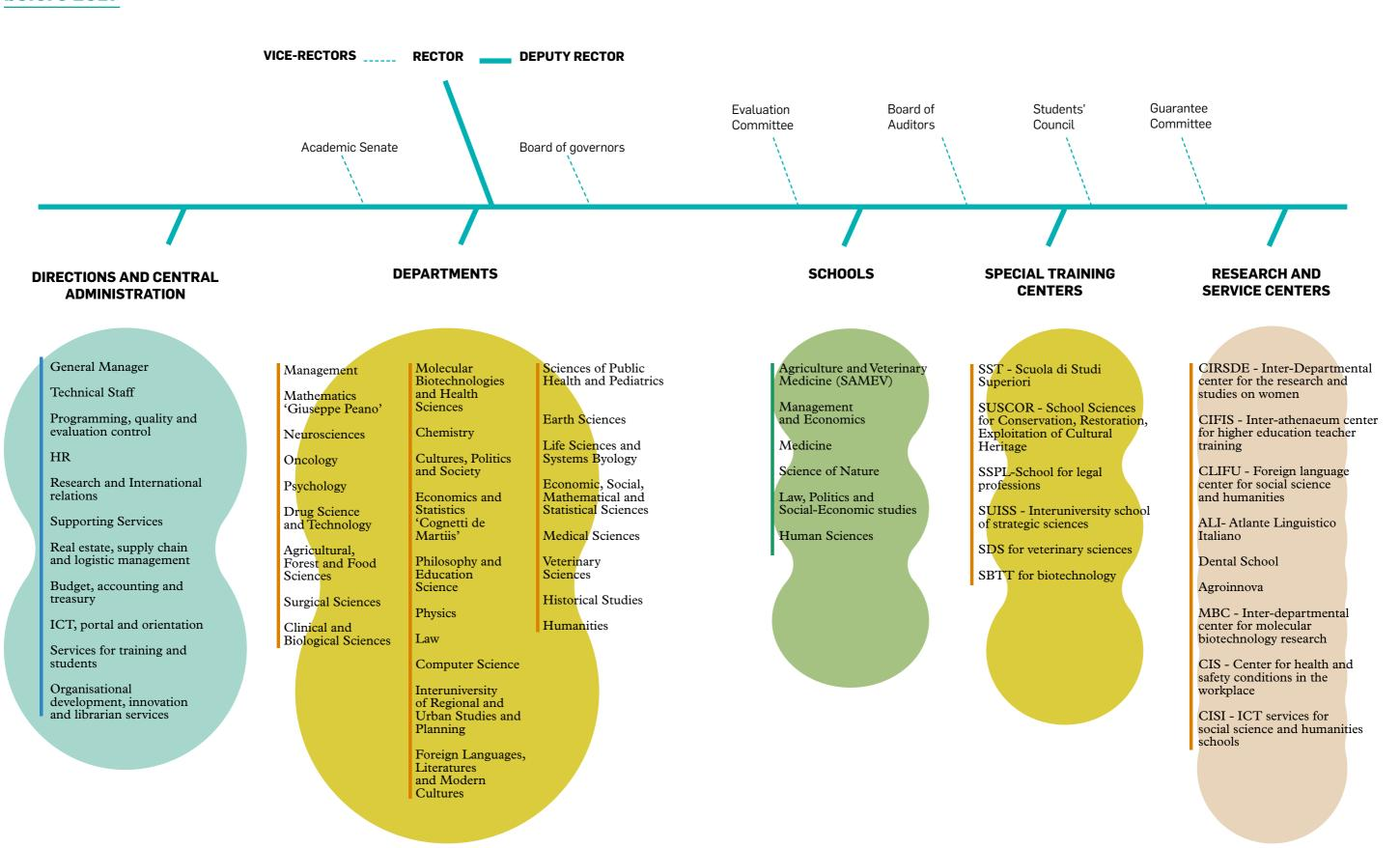
Driving UniTo to become a leader where innovation, creativity and social responsibilities represent its solid strategic assets.

Strategic purposes

- 1. Recognise UniTo's "social responsibilities"
- 2. Enhance the quality of the research and its international dimension
- 3. Enhance the quality and the effectiveness of the training offered and its international outlook
- 4. Assure the quality, the innovation, the simplification and the sustainability of the University

UniTo Governance and organisation

before 2017



12

University of Torino

Agricultural, Forest

and Food Sciences

Cultures, Politics

and Society

Management

Molecular Biotechnologies

and Health Sciences

Surgical

Sciences

Oncology

Chemistry

Computer Science

Psychology

Drug Science and

Technology

Philosophy

and education

Historical Studies

from January 2017

VICE-RECTORS ----- RECTOR DEPUTY RECTOR

Schools

School of Agriculture and

Veterinary Medicine(SAMEV)

School of Law,

Politics and Social-Economic

School of Management

and Economics

School of Medicine

School of Science

School of Human

Evaluation Committee Academic Senate

Veterinary Sciences

Economics

and Statistics

Economics, Social Studies,

Applied Mathematics

and Statistics

Neurosciences

Public Health

and Pediatrics

Clinical and

Biological Sciences

Physics

Mathematics 'G.Peano'

Earth Sciences

Life Sciences

and Systems Biology

Foreign Languages

and Literatures and

Modern Cultures

Humanities

Departments

Law

Medical

Sciences

Interuniversity Department of Regional and Urban Studies*

Board of governors

Services and Research Centers

with managerial

autonomy and Special

training structures**

Agroinnova Center for the innovation in the agro-environmental field

Special Training Structure f or Veterinary Sciences

Cirsde Research Center for Women's and Gender Studies

Center of Hygiene and Safety and Health Protection in the Workplace

Dental School Center of excellence for care, teaching and research in dentistry

Interdepartmental Research Center

Suism Service Center Interdepartmental University in

Sport sciences

Cla Unito University Linguistic Cente

Scuola di Studi Superiori 'Ferdinand Rossi' of the University of Torino

Board of Auditors Students' Council

Guarantee Committee Quality Unit

Administrative Divisions

Hub areas

Hub areas supply technical and administrative facilities to Departments and Service and Research Centers with managerial autonomy and Special



Agriculture and Veterinary Medicine





Einaudi Campus







Campus of Management and Economics







Medicine Torino







Medicine Orbassano and Candiolo







Science of Nature









Humanities

General Direction

GENERAL

DIRECTOR

General Affair

Administration and Sustainability

Accounting and procurements

HR

Institutional activities, program, quality and evaluation

Educational services

Research and Third Mission

Real estate and logistic

Suburban campuses

ICT, web portal and e-learning

Integration and monitoring, organisational and HR development

*Interuniversity Unito-Polito

**Service and research centers with managerial autonomy and Special training structures are set in the Hub which supplies the highest number of facilities for the structure. Administrative and accounting services for the centers CIRDE, CIS, Dental School, SUISM, CIFIS, CLA Unito, SST are supplied by the administration and accounting area (Center'sHub) of the Accounting and procurements direction.





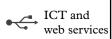
Administration and accounting

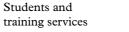
Students and












Research



UniTo core activities

Training

The University of Torino is today one of the largest Italian Universities, open to international research and training. It carries out scientific research and organizes courses in all disciplines, except for Engineering and Architecture.

Unito training offer	2015/2016	2014/2015	2013/2014
Bachelor degrees with Laurea	65	65	64
Master degrees with Laurea Magistrale	75	74	74
One Long Cycle degree (5-6 years)	9	9	7
Master level 1	46	63	51
Master level 2	30	40	33
Vocational courses	11	6	4
Specialisation schools	40	45	45
Ph.D. programmes	25	29	25

Academic Year 2017/2018 offers: 152 courses (68 bachelors, 75 masters e 9 One long cycle); 10 courses provided in English (Cellular and Molecular Biology, Molecular Biotechnology, Stochastics and Data Science, Medicine and Surgery, Materials Science, Economics, Quantitative Finance and Insurance, European Legal Studies, Business & Management, Business Administration).

Research

UniTo boasts a remarkable research tradition and is deeply involved in promoting scientific research and innovation.

The research activities are carried out in 26 Departments, one Inter-athenaeum Department with Polytechnic of Torino, and several research centers.

Professors, researchers, technicians, fellows, and Ph.D. students compose the research personnel.

UniTo accounts more than **600 agreements** with international universities and **150 agreements** with international research centers and associations

In the last ten years, UniTo accounts 7 ERC projects won by researchers, for a total amount of 9,5 million euros, creating 124 scientific publications, 12 more research projects on competitive grants and 57 national and international partnerships.

In the last ten years, UniTo accounts 7 ERC projects won by researchers, for a total amount of 9,5 million euros, creating 124 scientific publications, 12 more research projects on competitive grants and 57 national and international partnerships.

During the period 2010-2017, researchers and professors published roughly **65.000 scientific products** (monographies, scientific articles, papers, proceedings, etc.).

About the last three years, UniTo increased the budget dedicated to research activities improving those skills needed to join competitive research grants. For instance, UniTO European Research Office aids on preparation of proposals: helping with the call technicalities, proofreading and copyediting, providing tips and hints about the technical parts.

Unito research capabilities	2015/2016	2014/2015	2013/2014
Funds collected through competitive grants	€17.429.661,69	€10.985.218,82	n.a.
Number of projects funded	169	132	n.a.
Percentage of research expenditure financed through external funds	70%	84%	90%
Research budget	€37.538.228,48	€ 43.531.706,71	€45.240.662,02

Third mission

The so-called third mission of UniTo refers to the need of identify the role of the University in the surrounding environment. It refers to the ability of UniTo to offer a concrete contribution to the social, cultural and economic development of the context itself. For instance, UniTo counted roughly 66.000 visitors in its museums circuit.

Unito third mission	2015/2016	2014/2015	2013/2014
Public engagement activities	320	683	918
Patent published	17	31	43
New spin-offs	54 start-ups		
Commissioned researches by external companies	9,7 million euro	13,04 million euro	13,11 million euro

OF TORINO

ANVUR

ANVUR (Agenzia Nazionale di Valutazione del sistema Universitario e della Ricerca) is the National Agency for the Evaluation of the University and Research Systems and it aims at the pursuit and implementation of an effective system of evaluation of education and research at universities.

In November 2011 ANVUR embarked on an evaluation project known as Quality Assessment Research - VQR in order to analyze the research outcomes from 2011 to 2014 (call published in 2015). The objective is to give a detailed picture of the quality of higher education and research in Italy. UniTo has been awarded by the last Ministerial evaluation on the quality of the Research (2011-2014): the 3rd place among large universities, and 1st place for Public Engagement.

The **Knowledge Transfer** activities of UniTo, formal and informal, are performed through strong bonds with local stakeholders, such as: private profit corporations, Hospital and public health centers, Public administration/municipalities/governments, Third sectors organization and Local inmates/convicted people.

In order to communicate externally our projects output and outcomes, UniTo creates the web-portal Frida: http://frida.unito.it/wn_pages/index. php

UniTo for Sustainable Development

Roughly 1800 publications related to sustainable development notions actually available on our research web-repository iris.unito.it 13 Green-collar career paths for graduates from UniTo

Other initiatives:

The Unesco Chair in Sustainable Development and Territory Management was established in 2010 to promote an integrated system of research, training, information and documentation in the field of sustainable development and management of territory

Member of the Sustainable Development Solution Network (SDSN) and International Sustainability Campus Network (ISCN) and GULF

Leadership Training for Education for Sustainable Development


Masters provided by Turin School of Development are designed with the University of Turin, the Politecnico di Torino and a number of other universities, and in collaboration with the ILO, WIPO, UNESCO, IC-CROM, UNCITRAL and WTO.

The Uni.Coo Project, aimed at raising the quality of research and teaching, envisages the activation of outbound and inbound mobility trails within cooperation projects mainly in Africa, Latin America and Asia.





2 Economic sustainability



UNIVERSITY THREE YEARS OF SUSTAINABILITY
OF TORINO REPORT - 2017

19

Economic value generated and attracted

The reclassification of the prospect of UniTo Annual Report is influenced by a changing in accounting processes and regulations occurred in 2016.

The composition of the value attracted merged with the value distributed gives an explanatory view of the GDP created by UniTo through the sole academic activity.

	31.12.2015	31.12.2014	31.12.2013
Value attracted (million of euro)	448,32	478,60	467,40
Net revenues from Ministry and other public administrations (transfer)*	316,24	341,2	32,2
Net students'tuitions and fees*	89,46	88,8	85,9
Revenues from commissioned researches	18,31	13,0	13,1
Revenues from private contributors*	11,95	19,9	16,4
Revenues from European Union and others*	2,47	8,3	14,9
Reimbursements, collections and others	9,89	7,4	7,9
Total revenues as available funds	448,32	478,6	467,4

^{*&}quot;Net" means at the net of transfers to specific subjects and reimbursement of students' tuitions and fees.

Economic value distributed to relevant stakeholders

	31.12.2015	31.12.2014	31.12.2013
Total Revenues as available funds (million of euro)	448,32	478,60	467,40
A)Human resources	316,12	322,90	338,70
Professors, lecturers, researchers, fellows, collaborations, administrative and technical staff	259,25 f	275,60	289,40
Others (students, Ph.D. students, Specialisation School students, indipendent contractors)	56,87	47,30	49,30
B)Suppliers	79,50	82,70	87,80
Intermediate operating costs	70,41	55,00	54,30
Scientific research transferal to partners	9,09	27,70	33,50
C)Providers of capital	3,17	7,50	7,60
D)Public administration	17,24	4,30	3,80
Economic value distributed	416,03	417,50	437,90
Economic value allocated for the conservati	ion 32,29	60,202	29,50

²The trend reported in the table, is due to the shift from a cash based accounting system to an accrual based one. As such, the reported are technically not comparable. However, in order to provide a transparent disclosure, the reported values are presented and included in the table.

The impact of UniTo on local economy

In order to estimate the indirect economic impact generated by the sole presence of UniTo on local environment, a study conducted in 2003 (and periodically updated) by the Regional Observatory of the University Regional and Agency for the Right to Education has been used as a source of information.

In this study, the average living allowance annual cost of a student has been accounted including: school equipment, sustenance costs (50% for local area students), accommodation and transportation, and commodities. All the prices are updated according to the consumer price index.

Estimated consumption 2015/2016 (values in euro)	Costs per capita 2015/2016	Number of students 2015/2016	Overall expenditure
Local area students	4.378	40.215	176.061.270
Communting students	5.076	14.837	75.312.612
Outside the local area students	9.614	12.336	118.598.304
Total estimated indirect effects			369.972.186
Direct economic value distributed directly by UniTo (resources to be allocated are excluded)			416.023.847
Total GDP 2015/2016			785.996.033
Total GDP 2014/2015			791.553.566

20 UNIVERSITY THREE YEARS OF SUSTAINABILITY PREPORT - 2017

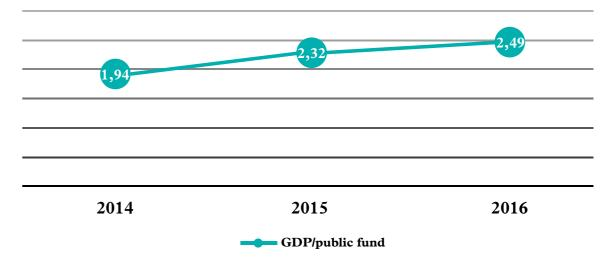
Proportion of spending on local suppliers

The overall spending of UniTo can be reported broken by localization of our suppliers at local, regional and national level. The recent application of Green Public Procurement guidelines is shifting the local expenditure to other regions. This does not imply a negative result as it derives by a "greener" orientation determined by the group of UniTo Green Office.


Spending by localization (percentage)	31.12.2015	31.12.2014	31.12.2013
Torino and province	32%	42%	40%
Piedmont Region	11%	10%	12%
Other locations	57%	48%	48%

GDP generated by UniTo in proportion to public funds received

GDP/public fund



Social sustainability



UNIVERSITY THREE YEARS OF SUSTAINABILITY
OF TORINO REPORT - 2017

Human resources and gender distribution

Human resources	2015	2014	2013	
Full Professors	418	437	464	
Associate Professors	747	630	559	
Researchers	778	960	1.018	
Teaching and research staff	1.943	2.027	2.041	
Management	10	10	11	
Administrative and technical staff	1.728	1.755	1.779	
Total staff	1.738	1.765	1.790	
Human resources	3.681	3.792	3.831	

Human resources	% women 2015	% women 2014	% women 2013
Full Professors	26%	27%	27%
Associate Professors	41%	40%	40%
Researchers	51%	50%	48%
Teaching and research staff	42%	42%	41%
Management	45%	50%	45%
Administrative and technical staff	67%	67%	64%
Total staff	67%	67%	60%

Academic Year Type of course of study	Number of students enrolled 2015/2016	Number of students enrolled 2014/2015	Number of students enrolled 2013/2014
Undergraduates (First Cycle Degree - three years lenght)	42.865	42.663	40.838
Graduates (Second Cycle Degree - two years lenght)	12.315	12.264	11.870
One Long Cycle Degree (5 or 6 years lenght)	12.208	12.116	11.649
Others	2.054	2.321	2.145
Total	69.442	69.364	66.502
Gender distribution			
Female	61%	62%	62%
Male	39%	38%	38%

Students officially enrolled grouped by age (homogeneus over the three years considered)	%
18-20	28%
21-23	36%
24-26	17%
27-29	7%
≥ 30	12%
21-23 24-26 27-29	36% 17% 7%

25

UniTo attractiveness

24

Number of students 2015/2016	Number of students 2014/2015	Number of students 2013/2014
16.875	17.235	17.356
23.340	23.648	23.790
14.837	14.779	14.880
11.302	10.334	9.349
1.034	1.047	1.127
67.388	67.043	66.502
3.819	3.802	3.809
573	673	644
	\$tudents 2015/2016 16.875 23.340 14.837 11.302 1.034 67.388 3.819	students students 2015/2016 2014/2015 16.875 17.235 23.340 23.648 14.837 14.779 11.302 10.334 1.034 1.047 67.388 67.043 3.819 3.802

UniTo graduates

Type of course of study	Total number of graduates 2015/2016	In-time graduation rate 2015/2016	Total number of graduates 2014/2015	In-time graduation rate 2014/2015	Total number of graduates 2013/2014	In-time graduation rate 2013/2014
First Cycle Degree (three years lenght)	6.987	51%	6.943	50%	6.843	50%
Second Cycle Degree (two years lenght)	3.625	62%	3.518	62%	3.444	57%
One long Cycle Degree (5 years lenght)	1.160	44%	1.072	43%	1.082	43%

EDISU Piedmont, Regional Agency for the Right to Education of Piedmont has been created to foster the access and attendance to university studies in favor of capable and worthy students although without economic means, within the competences attributed by the Italian legislation to the State, Region and Universities regarding the right to university studies.

EDISU Piedmont arranges its own actions by offering services aimed to ease the studies, the attendance and the everyday life for the students, whit the aim of reducing the inequality in access to university studies. Between the services, are included those granted by contest based on specific criteria defined by the appropriated notices of competition, and those arranged for all the students, such as the food services, the study halls and computer rooms, cultural, recreational and sport activities, the legal counselling for home lease, home assistance, and further initiatives.

Cumulative over three years	2015/2016	2014/2015	2014/2013
Students assisted with scolarship	4.166	3.478	2.491
of which benefit of the accommodation provided	804	778	547
Students assisted with the provision of the accommodation	804	865	1.015
of which do not benefit of the scolarship	-	87	269
Number of accommodation provided through Sportello Casa initiative	1.385	1.428	1.000
Students assisted with contribution			
Extraordinary	6	14	43
For mobility	202	207	252
Loaned textbooks (scientific and social sciences)	6.015	6.267	7.187
Meals distributed to UniTo students (2013/2014)	99.507	129.997	133.211

Integration of disabled students

	Partial	Partial disability		isability	1	
	Male	Female	Male	Female		
Disabled students 2015/2016	36	67	272	294		
Disabled students 2014/2015	37	55	234	254		
Disabled students 2013/2014	39	54	233	262		

Since 2000-2001, UniTo has created a proper organizational structure, called Sector for Disbled Student Integration, with the aim of offer support and provide services to disabled student.

Disabled students can ask for different kinds of services that are at their disposal: guidance; didactic tutorship; support of interpreters and mediators; access to premises available for disabled students; personalized support.

UniTo is committed in providing funds to support disabled students and students with learning disabilities. The amount of funds provided is:


Funds	2015	2014	2013
Disabled students'services	435.001	410.793	218.967
Learning disabilities'services	93.887	86.737	43.371
Total	528.888	497.530	262.338

UniTo fosters the employability of its students

UniTo Job Placement Service has been established in order to help its students and new graduated to enter the labor market. As a whole, the Job Placement Service serves an intermediary function, at once helping students in their careers choices and in making preliminary contact with companies and helping companies, public bodies and international institutions to find and choose students and recent graduates.

Job placement activities	2015	2014	2013
Curricular internships	22.262	19.269	6.812 (School of Medicine excluded)
Extracurricular internships in companies	672	805	1.171
Total	22.934	20.074	7.983

Environmental sustainability



composed by Professors, Researcher, technical and administrative staff and

students with the purpose of analysing and promoting sustainable strategic plan for the University of Torino. UniToGO is the main promoter of the "Environmental

Sustainability Action Plan" (ESAP), a strategic 5 years plan for the University of Torino.

UniToGo will lead, coordinate and promote every activities and initiatives about environmental sustainability within the University of Torino.

The Working Groups have the following aims and purposes:

- Energy: improvement of energy efficiency and the reduction of Green House Gases (GHG) Emissions.
- Green Public Procurement (GPP): improvement of the green purchasing within the University.
- Mobility: enhancement of the sustainable mobility for technical staff, academic staff and students.
- Waste: spreading over the whole university waste recycling and best practices for waste cycle management policy.

Food: enrichment of the food quality dealt out within the University


Environmental performance in UniTo

The information provided in the environmental performance part derives from an elaboration of internal data. The energy consumption and relative emissions have been calculated using those methodologies recognized at international level (IEA/OECD and GHG Protocol). The accounting of emissions follows the schemes GRI and CDP (Carbon Disclosure Project): Scope 1, those under control of the organization and Scope 2, linked to energy consumption. In different cases (i.e. consumption and water discharge) are appraised.

Environmental performance

КРІ	2015	2014	2013
Water consumption (cubic meter)	384,221	505,362	533,620
Energy consumption (GJ)	316,530	320,606	339,818
Energy intensty GJ/student	4,70	4,78	-
Scope 1 GHG emissions t Co ²	13,121	15,606	11,448
Scope 2 GHG emissions t Co ²	-, -	8,232	10,884
Greenhouse gas (GHG) emissions intensity tCo ² /students	0,34	0,36	0,34
Other significant air emissions:t NOx	13,28	17,43	14,8
Other significant air emissions:t SOx	3,71	-	-
Covering percentage of Green Public Procurement expenses according to national protocol we adhere	48,22% central admin. 16,28% dept.	47,70% central admin.	


Unito and international ranking




Through the reading of the international universities rankings, a stakeholder could evaluate and benchmark UniTo in the worldwide higher education panorama. A collection of the results of UniTo in international rankings is showed below. For each ranking, it is indicated: the period (the least update), the name of the ranking, the classification of UniTo and a link for further information.

Year	Ranking	Italy	World
2016	Shangai ARWU	3 (in joint place)	201-300
2015	Shangai ARWU	1 (in joint place)	151-200
2014	Shangai ARWU	1 (in joint place)	151-200
2016	US News	6	218
2015	US News	-	207
2014	US News	-	205
2016/2017	Times Higher Education	12 (in joint place)	351-400
2015/2016	Times Higher Education	5 (in joint place)	301-350
2014/2015	Times Higher Education	4 (in joint place)	251-275
2016/2017	QS	14	551-600
2015	QS	14	501-550
2014	QS	13	349
2016	GREEN METRIC	2	109

University of Torino







en.unito.it